

an agency of the

# **Department of Arts and Culture**

# Box office report 2011

## **Table of Contents.**

Table of Figures	2
List of Acronyms	3
Introduction	4
Findings	4
Conclusion	13
Appendices 1: List of Titles Released	14
Table of Figures	
Figure 1: Market share by distributor	5
Figure 2: Film releases by month.	6
Figure 3: Country of origin	7
Figure 4: Film releases by genre	8
Figure 5: Market share by genre	9
Figure 6: Gross box office revenue by genre	9
Figure 7: Top 4 grossing films	
Figure 8: Market share by local and foreign films	11
Figure 9: Box office revenue by distributor	11
Figure 10: Local films box office revenue.	12

## **List of Acronyms**

AUS Australia

AUT Austria

BEL Belgium

CAN Canada

CBD Crystal Brook Distribution

DRC Democratic Republic of Congo

ESP Spain

FRA France

GER Germany

HUN Hungary

IFD Indigenous Films Distribution

IND India

ISR Israel

ITA Italy

MEX Mexico

NFVF National Film and Video Foundation

NMD Nu Metro Distributers

NZ New Zealand

POL Poland

ROMCOM Romantic Comedy

SA South Africa

SCI-FI Science Fiction

SKE Ster-Kinekor Entertainment

UAE United Arab Emirates

UIP United International Pictures

UK United Kingdom

US Unites States

#### Introduction

The annual box office report is a consolidation of the performance of films released in South Africa for the whole year. The report is compiled on a trimestral basis with the first being for the January-April trimester, and followed by the May- August trimester and the final being the September to December. Data use in this report was sourced from the weekly top 25 films sent by Ster Kinekor and the Box Office Mojo website.

A caution for noting is that films cannot be tracked further once they move out of the top 25 and all the figures quoted in the report are for a period while the film is still competing in the top 25 and therefore might not reflect the exact revenue the film has accrued.

The report reveals that the advent of 3D has been highly successful test for local films, among them Jock of the Bushveld, released in 3D was the top grossing South African Feature in 2011 with over R11 million in revenue which. The box office revenue for local films has been considerably boasted by the advent of 3D as evidenced by the whooping amount of money raked in by Jock of the Bushveld.

This snapshot suggests that the industry is in a healthy state. The 204 films screened in South African cinemas in 2011 grossed over R 691 million. Of those films 22 were local productions. The domination of the market by both Nu-Metro Entertainment and Ster– Kinekor Entertainment continued unabated with a massive 75% of the market share.

From all the 22 local films that participated at the box office, 8 of them managed to cross the R1 million mark while the lowest revenue raised by a film was just above R12 000.

Once again South African audiences have embraced a wide range of stories in 2011. *Platteland* and *Hoofmeisie* have shown that films in indigenous languages are going from strength to strength in attracting larger audiences. The diversity of films on offer reflected a competitive nature of the market. Most importantly in 2011 we saw films for all ages, with a good mixture of special effects-laden action and animated adventure films through to comedy released during the year.

### **Findings**

In 2011 there has been an increase in the number of distributors that were active in the market as revealed by *figure 1 below*, Crystal Brooke Distributors (CBD) who are

new in the field claimed 1% of the market while Swift 2.0 which active in 2010 did not have any film distributed. Both Nu Metro Distributors (NMD) and Ster Kinekor Entertainment (SKE) maintained their dominance of the market with a total share of 44% and 31% respectively. United International Pictures (UIP) captured only 19% of the market share.

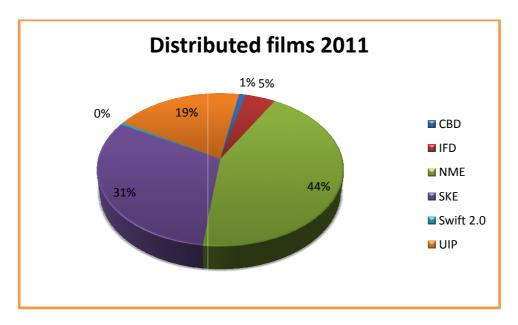


Figure 1: Market share by distributor.

Figure 2 below reveals that for the first 2 months of 2011 there was consistency in the number of films released, the releases started rising in March and reached an all time peak of 24 in the month of April.

Films releases hit the lowest ebb in the month of September with a total of 12 films released. South African titles enjoyed a high number of releases in the months of July and August with a total of 4 films each.

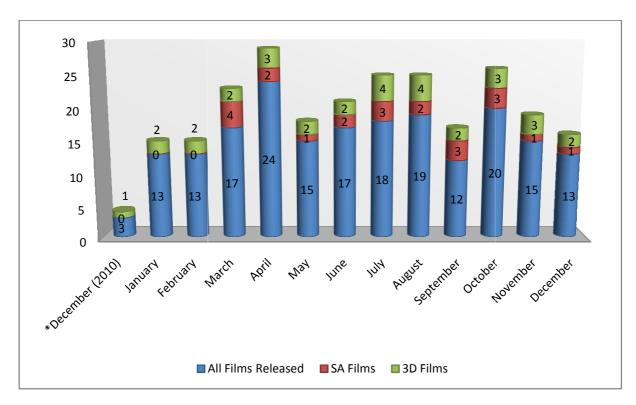


Figure 2: Film releases by month.

Imported film still represented the highest number of films released locally. Of all the films released in 2011 South African films commanded 10.9% of the market share while the imported made up the entire 89.1%. The US continued to dominate the box office.

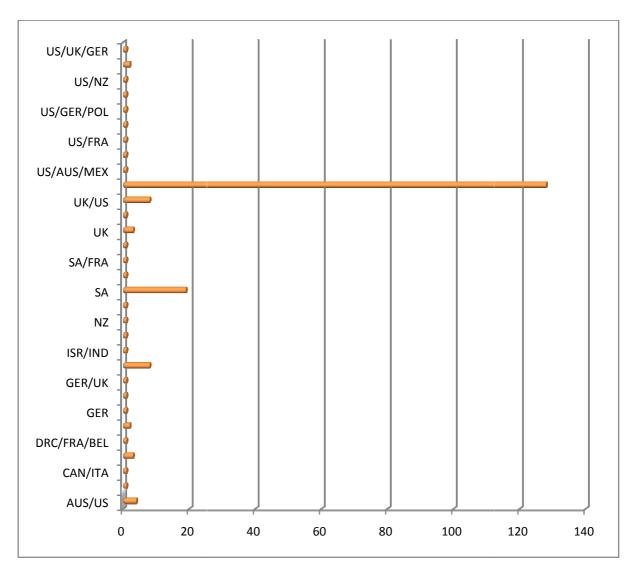


Figure 3: Country of origin.

Once again movie goers were spoiled for choices when it comes to the genre. The year 2011 saw films released for all ages and tastes. The balance was right with a mixture special effects laden action films and animated adventure films through to comedy and crime. However, drama and comedy dominated the 2011 releases with animation, crime, sci-fi and thrillers giving a fierce competition with regards to a number of releases.

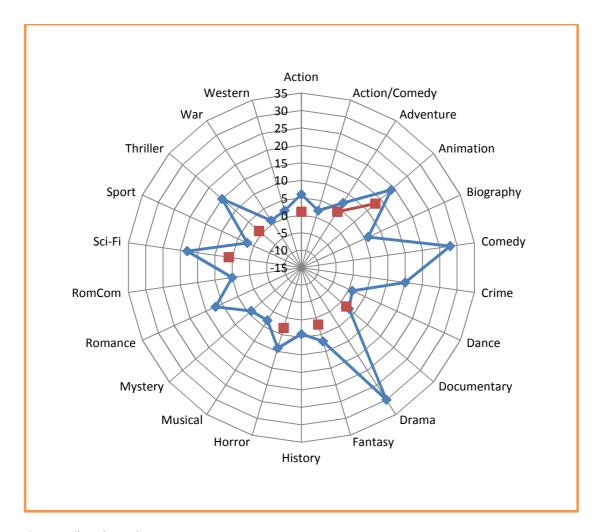


Figure 4: Film releases by genre.

From the local front, the scenario was similar with drama and comedy leading the number of releases with a total of 36% and 23% respectively. All the other genres such as sport, musicals, horror etc were straddled between 4% and 5%. Altogether, there were 22 films on circuit during the year in review. Among the 22 local films released the first local to be released in 3D, Jock of the Bushveld enjoyed a successful run at the box office.

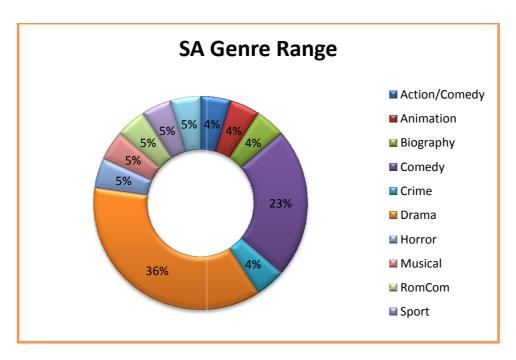


Figure 5: Market share by genre.

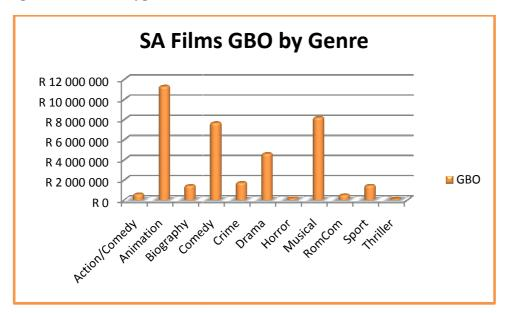


Figure 6: Gross box office revenue by genre.

For all the South African titles released, animation was the highest grossing genre with the 3D released *Jock of the Bushveld* being the best performer. Musicals, which included films such as Hoofmeisie and Platteland was the second highest genre while comedy was the 3<sup>rd</sup> highest grossing genre. Thrillers and horrors were the worst performing genres in 2011.

Only 6 films made it over the R 20 million mark in 2011, making a combined total of more than R95 million. The top grossing films for 2011 revealed a mixture genres, the top 4 films were spread across 4 genres, Sci-fi, Animation Adventure and

Romance. The Twilight Saga, (Romance) was the highest grossing 2011 film with a total of R 31 134 591 and was followed by Pirates of the Caribbean (Adventure) at R 24 240 000 Transformers (Sci-Fi) and Kung Fu Panda (Animation) followed in that order as reflected in the figure below.

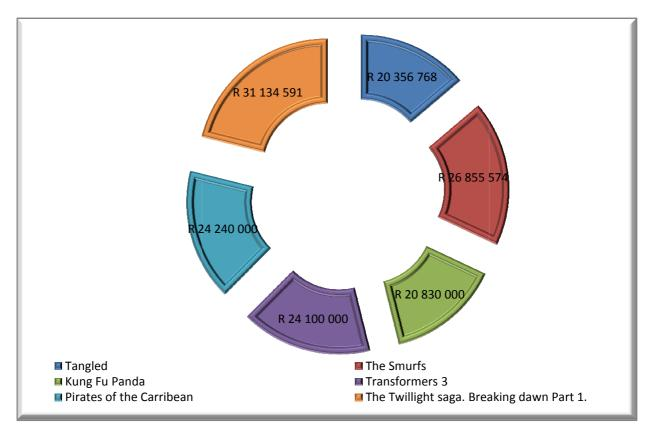


Figure 7: Top 4 grossing films

The six films grossing above R20 million were spread across the three major distributors namely; SKD, NME and UIP. NME had the one film at R31 million (The Twilight Saga) while SKE had 3 films grossing above R20 million and UIP had only two films grossing above R20 million.

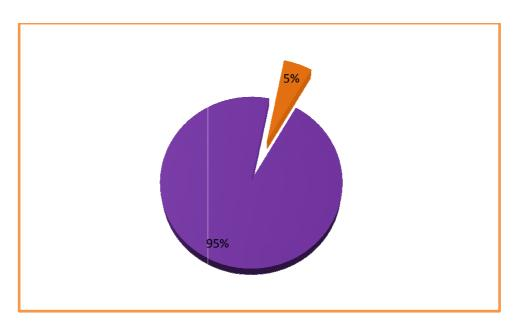


Figure 8: Market share by local and foreign films.

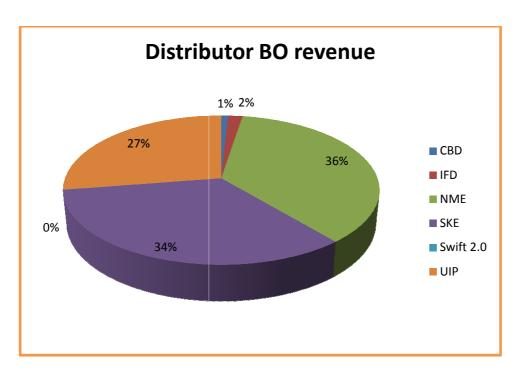


Figure 9: Box office revenue by distributor.

Both the NMD and SKE continued to rake the highest box office revenue. NMD claimed the highest share of box office revenue at 36% and one of the highest grossing films distributed by Nu-Metro was The Twilight Saga which grossed at R 31 134 591. While Ster Kinekor's with 34% of the market share's highest grossing

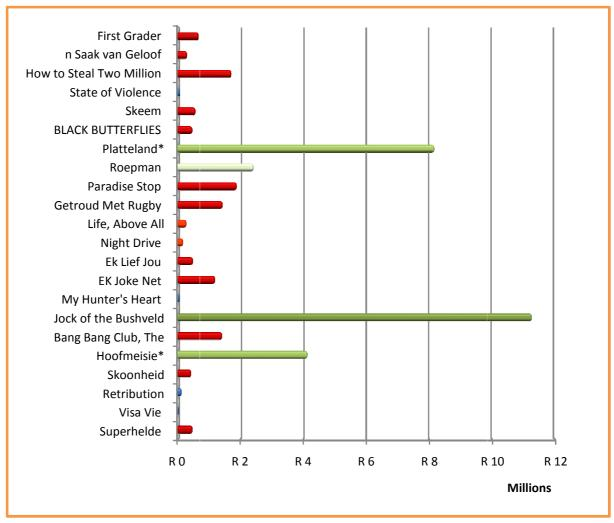


Figure 10: Local films box office revenue.

film was The Smurfs with a total revenue of R26 855 574. United International pictures though were the 3<sup>rd</sup> highest grossing distributor; they had the highest grossing film in Transformers 3 which grossed at R 24 100 000.

#### **Conclusion**

The diversity of films on offer to the South African cinema going public was broad, with a total of 204 films released across various genres. The performance of local titles dropped dramatically in 2011 from 11% to 5% a factor that can be attributed to the non availability of a Leon Schuster directed film. The 2011 box office report revealed Afrikaans films command a niche market in the SA box office with 3 of them raking combined revenue of nearly 50% of the revenue of South African titles.

South Africans continued to show an avid love for the Hollywood titles with local films only claiming 5% share of the box office revenue. It was great to see a South African film released in 3D; however it was disappointing to see local audience shunning local productions with How to steal 2 million which had South Africa's most popular actors failing to cross over R2 million mark while Visa Vie only grossed above R13 000.00.

In 2011 the 22 South African films grossed more than R 31 351 081 and it was great to see the releases of Jock of the Bushveld in 3D. This is an area of obvious interest, given the popularity of the format and its propensity to attract premium ticket prices. The local industry is certainly beginning to carve out a niche in the 3D format.

# **Appendices 1: List of Titles Released**

		Date of
Title	Distributor	Release
The Twilight Saga: Breaking Dawn		
Part 1	Nu Metro	18-Nov
The Smurfs	Ster Kinekor	30-Sep
Pirates of the Caribbean: On Stranger		
Tides (3D)	Ster Kinekor	20-May
Tangled	Ster Kinekor	28-Jan
Transformers 3	UIP	01-Jul
Rio	Nu Metro	08-Apr
Kung Fu Panda 2	UIP	10-Jun
Puss in Boots	UIP	02-Dec
Fast Five	UIP	06-May
The Hangover Part II	Nu Metro	27-May
Harry Potter and the Deathly Hallows		
(Part Two)	Nu Metro	13-Jul
Just Go With It	Ster Kinekor	18-Mar
Cars 2	Ster Kinekor	08-Jul
The Tourist	Ster Kinekor	07-Jan
Mission: Impossible - Ghost Protocol	UIP	16-Dec
Thor	UIP	29-Apr
The Adventures of Tintin	UIP	23-Dec
Johnny English Reborn	UIP	14-Oct
Alvin and the Chipmunks:		
Chipwrecked	Nu Metro	16-Dec
Sherlock Holmes: A Game of Shadows	Nu Metro	30-Dec
Rango	UIP	18-Mar
Jock	Ster Kinekor	29-Jul
The King's Speech	Ster Kinekor	11-Feb
Big Mommas: Like Father, Like Son	Nu Metro	25-Feb
Zookeeper	Ster Kinekor	12-Aug
New Year's Eve	Nu Metro	09-Dec
Gnomeo and Juliet	Ster Kinekor	25-Mar
Horrible Bosses	Nu Metro	22-Jul
Tower Heist	UIP	04-Nov
No Strings Attached	UIP	01-Apr
X-Men: First Class	Nu Metro	03-Jun
Friends with Benefits	Ster Kinekor	16-Sep
Platteland	Indig.	25-Nov
Real Steel	Ster Kinekor	02-Dec
Captain America: The First Avenger	UIP	05-Aug
Нор	UIP	01-Apr
Gulliver's Travels	Nu Metro	07-Jan
Unknown	Nu Metro	08-Apr

Limitless	Nu Metro	15-Apr
Happy Feet Two	Nu Metro	25-Nov
Green Lantern	Nu Metro	24-Jun
Crazy, Stupid, Love.	Nu Metro	26-Aug
Bridesmaids	UIP	24-Jun
Mr. Popper's Penguins	Nu Metro	17-Jun
Tyler Perry's Madea's Big Happy		
Family	Ster Kinekor	01-Jul
Black Swan	Nu Metro	04-Feb
I Am Number Four	Ster Kinekor	25-Mar
Bad Teacher	Ster Kinekor	02-Sep
Immortals	Nu Metro	11-Nov
The Green Hornet	Ster Kinekor	04-Feb
Red Riding Hood	Nu Metro	18-Mar
The Mechanic	n/a	01-Apr
Something Borrowed	Nu Metro	08-Jul
The Next Three Days	Nu Metro	21-Jan
The Lion King (in 3D)	Ster Kinekor	26-Aug
Spy Kids: All the Time in the World	Ster Kinekor	16-Sep
Love and Other Drugs	Nu Metro	28-Jan
Final Destination 5	Nu Metro	09-Sep
Abduction	Nu Metro	23-Sep
Burlesque	Ster Kinekor	21-Jan
Cowboys & Aliens	UIP	19-Aug
How Do You Know	Ster Kinekor	18-Feb
Hoofmeisie	Ster Kinekor	23-Dec
The Change-Up	UIP	30-Sep
Rise of the Planet of the Apes	Nu Metro	12-Aug
Arthur (2011)	Nu Metro	29-Apr
Honey 2	UIP	22-Jul
Arthur Christmas	Ster Kinekor	09-Dec
I Don't Know How She Does It	Ster Kinekor	30-Dec
Morning Glory	UIP	11-Feb
The Lincoln Lawyer	Nu Metro	03-Jun
The Three Musketeers (2011)	Nu Metro	14-Oct
Water for Elephants	Nu Metro	15-Apr
Hall Pass	Nu Metro	25-Mar
Monte Carlo	Nu Metro	19-Aug
Jumping the Broom	Ster Kinekor	17-Jun
Super 8	UIP	29-Jul
Source Code	Nu Metro	17-Jun
Beastly	Nu Metro	13-May
Easy A	Ster Kinekor	14-Jan
The Adjustment Bureau	UIP	10-Jun
Scream 4	Ster Kinekor	08-Jul

Roepman	Ster Kinekor	20-May
Midnight in Paris	UIP	30-Dec
In Time	Nu Metro	28-Oct
Conan the Barbarian (2011)	n/a	26-Aug
The Dilemma	Nu Metro	04-Mar
Colombiana	Nu Metro	16-Sep
Larry Crowne	Nu Metro	29-Jul
Paradise Stop	n/a	25-Mar
The Help	Ster Kinekor	07-Oct
What's Your Number?	Nu Metro	07-Oct
Saw 3D	Ster Kinekor	18-Feb
Contagion	Nu Metro	21-Oct
One Day	Ster Kinekor	23-Sep
Killer Elite	Nu Metro	21-Oct
Justin Bieber: Never Say Never	UIP	11-Mar
Jane Eyre (2011)	Ster Kinekor	06-May
For Colored Girls	Nu Metro	13-May
Le concert (2009)	UIP	07-Jan
Battle: Los Angeles	Ster Kinekor	11-Mar
How to Steal 2 Million	Indig.	02-Sep
Don 2	Nu Metro	23-Dec
Priest	Ster Kinekor	13-May
Getroud met rugby	Ster Kinekor	11-Mar
Konferenz der Tiere (Animals United)	Nu Metro	27-May
Paranormal Activity 3	UIP	11-Nov
True Grit	UIP	18-Feb
The Fighter	Ster Kinekor	25-Feb
Sucker Punch	Nu Metro	22-Apr
The Ides of March	n/a	23-Dec
Mars Needs Moms	Ster Kinekor	22-Apr
The Rite	Nu Metro	11-Mar
The Bang Bang Club	Indig.	22-Jul
Ek Joke Net	Ster Kinekor	24-Jun
All Good Things	Ster Kinekor	24-Jun
Fair Game (2010)	Nu Metro	04-Feb
Secretariat	Ster Kinekor	14-Jan
Drive (2011)	Nu Metro	09-Dec
The Eagle	Ster Kinekor	08-Apr
Winnie the Pooh	Ster Kinekor	13-May
Hoodwinked 2	Ster Kinekor	28-Oct
Hanna	Ster Kinekor	27-May
Moneyball	Ster Kinekor	25-Nov
Shark Night 3D	Ster Kinekor	04-Nov
Love, Wedding, Marriage	Ster Kinekor	28-Aug
The Roommate	Ster Kinekor	15-Apr

Bodyguard	Nu Metro	02-Sep
From Prada to Nada	Nu Metro	29-Apr
Made in Dagenham	UIP	21-Jan
Hereafter	Nu Metro	14-Jan
127 Hours	Nu Metro	18-Feb
Soul Surfer	Ster Kinekor	05-Aug
Season of the Witch	Nu Metro	20-May
Fright Night (2011)	Ster Kinekor	21-Oct
Dream House	Nu Metro	25-Nov
Superhelde	Ster Kinekor	22-Apr
The Resident	Nu Metro	01-Jul
The Way Back	n/a	13-May
The First Grader	UIP	23-Sep
Tomorrow, When the War Began	UIP	15-Apr
Your Highness	n/a	13-May
Don't Be Afraid of the Dark	Nu Metro	09-Dec
Insidious	Nu Metro	22-Jul
The Conspirator	Ster Kinekor	05-Aug
Splice	UIP	28-Jan
Skeem	UIP	28-Oct
Ek Lief Jou	UIP	03-Jun
Sammy's Adventures: The Secret		
Passage	Nu Metro	19-Aug
Warrior	Nu Metro	07-Oct
The Warrior's Way	Nu Metro	11-Feb
London Boulevard	Nu Metro	02-Sep
Anonymous	Ster Kinekor	04-Nov
Another Year	n/a	11-Mar
Conviction	UIP	04-Mar
Diary of a Wimpy Kid: Rodrick Rules	Nu Metro	24-Jun
Prom	Ster Kinekor	03-Jun
Black Butterflies	Nu Metro	21-Oct
The Tree of Life	Nu Metro	12-Aug
Beginners	UIP	11-Nov
Sanctum (3D)	Ster Kinekor	17-Jun
Barney's Version	Nu Metro	08-Apr
African Cats	Ster Kinekor	05-Aug
Shanghai	Ster Kinekor	11-Nov
N Saak Van Geloof	Indig.	09-Sep
Biutiful	Ster Kinekor	22-Jul
Get Low	Ster Kinekor	29-Apr
Win Win	n/a	08-Jul
50/50	Nu Metro	04-Nov
Never Let Me Go	Nu Metro	25-Mar

Des hommes et des dieux (Of Gods		
and Men)	UIP	25-Feb
Blue Valentine	Nu Metro	18-Mar
Rabbit Hole	Nu Metro	01-Apr
Everything Must Go	n/a	18-Nov
Straw Dogs (2010)	Ster Kinekor	18-Nov
Night Drive	Indig.	04-Mar
Chalet Girl	UIP	22-Jul
Apollo 18	Ster Kinekor	11-Nov
Ceremony	Ster Kinekor	21-Oct
Dum Maaro Dum	Nu Metro	22-Apr
Somewhere	Ster Kinekor	08-Apr
Tamara Drewe	UIP	05-Aug
Game (2011)	Nu Metro	01-Apr
Skyline	Nu Metro	14-Jan
Viva Riva!	Indig.	07-Oct
Let Me In	Nu Metro	06-May
Retribution (2011)	UIP	19-Aug
Glee The 3D Concert Movie	Nu Metro	12-Aug
Double Dhamaal	Nu Metro	24-Jun
The Beaver	Nu Metro	29-Jul
Skoonheid (Beauty)	SWIFT 2.0	05-Aug
Always Kabhi Kabhi	Nu Metro	17-Jun
Inside Out	Nu Metro	30-Sep
Aarakshan (Reservation)	Nu Metro	12-Aug
The Reunion (2011)	Nu Metro	28-Oct
State of Violence	Indig.	28-Oct
Force	Nu Metro	30-Sep
My Hunter's Heart	UIP	08-Jul
Another Earth	Nu Metro	02-Dec
Miral	Ster Kinekor	15-Apr
Les herbes folles (Wild Grass)	UIP	13-May
Visa/Vie	Indig.	29-Apr